



MEADOWLARK



ELEVATION A



ELEVATION B



ELEVATION C

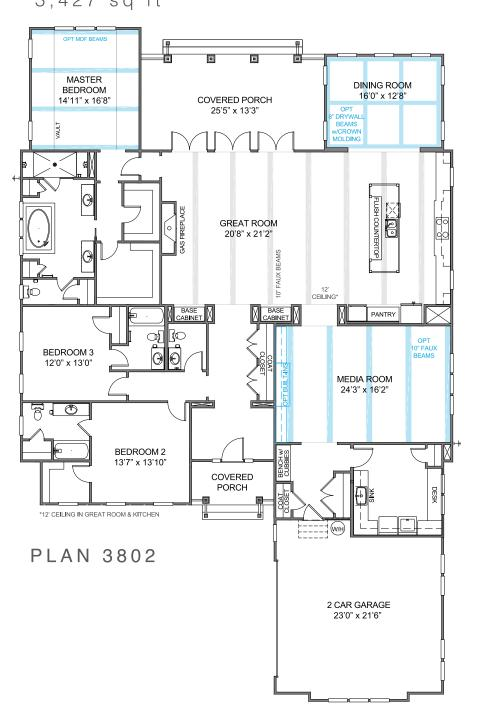


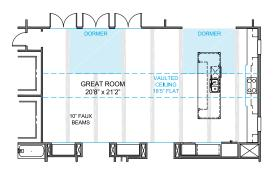




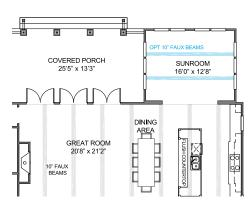
MEADOWLARK FLOOR PLAN

MEADOWLARK 1 3,427 sq ft

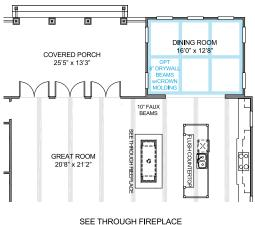




VAULTED CEILING & DORMERS IN GREAT ROOM



SUNROOM ILO DINING ROOM NA w/DOUBLE SIDED FIREPLACE OR 2 TIER SERVING ISLAND



TributeHomes

IT'S ALL ABOUT U







MEADOWLARK FLOOR PLAN

